Finn Bark Blower

Models BB1208 / BB1216 / BB1222



FINN Bark Blowers apply landscape mulch and other bulk materials with unprecedented efficiency, and eliminate the need for labor-intensive hand application. The BB1208, with 8.2 cubic yard capacity, the BB1216, with 15.7 cubic yard capacity and the BB1222, with 21.8 cubic yard capacity, provide high efficiency mulch application capabilities for landscape maintenance companies and mulch suppliers.

Versatile Applications.

The BB1208, BB1216 and BB1222 are perfect for large mulching projects including commercial and residential mulch beds, slopes, public gardens, playgrounds, amusement parks, rooftops, mall interiorscapes, and other applications that require precise placement of bulk materials. Apply standard bark mulch, wood chips, compost, soil amendments, and other similar bulk materials. Mulch can be applied on virtually any terrain, even in wet conditions. Bark mulch with high moisture content is handled with ease.

High Production. Great Value.

The BB1208, BB1216 and BB1222 Bark Blowers significantly reduce worker fatigue. Two operators can easily apply up to 22 cubic yards of bark mulch per hour, compared to approximately 2 cubic yards per hour via hand methods. The BB1208, BB1216 and BB1222 help reduce material cost from 20% to 40% by breaking up material clumps and by producing an even mulch spreading pattern, with fine particles on top.

Power & Control.

The BB1208, BB1216 and BB1222 Bark Blowers propel bark mulch utilizing a specially engineered air lock system through various lengths of durable 4" flexible hose - for application up to 300' away. Remote controls allow the operator to control power and material flow from any operating distance. Units are equipped with 200' of hose, with additional lengths available in 50' sections. A convenient hydraulic hose reel is included with each unit, allowing operators to efficiently start and complete each application.

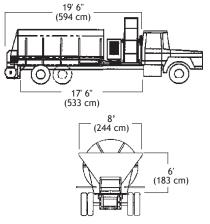
As the world leader for over 80 years in the design and manufacture of innovative, quality equipment for the landscape and erosion control industries, FINN Corporation is committed to your complete satisfaction.



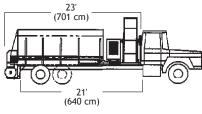


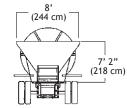
Models BB1208 / BB1216 / BB1222

BB1208 BARK BLOWER

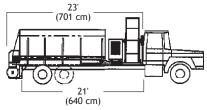


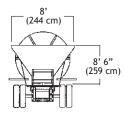
BB1216 BARK BLOWER





BB1222 BARK BLOWER







FINN MODEL BB1208/BB1216/BB1222 TECHNICAL SPECIFICATIONS

POWERJohn Deere 4045D, Diesel, 125 hp (93.1 kw)

ENGINE SAFETY.....Low oil pressure, high water temperature shutoff SYSTEM

CAPACITY	BB1208	8.2 cu. yd. (6.3m ³)
	BB1216	15.7 cu. yd. (12.0m ³)
	BB1222	21.8 cu. vd. (16.7m ³)

()		10,640 lbs. 12,720 lbs. 13,700 lbs.	(5,770 kg)
	BB1216	'	(7,548 kg) (11,111 kg) (13,608 kg)
	BB1216	34,000 lbs.	(11,750 kg) GVW (15,442 kg) GVW (19,051 kg) GVW

*Working weights are approximate and do not include options or stored materials.

FINN Corporation has a policy of continuous product improvement, and reserves the right to change design and specifications without notice.

FINN Design® Logo is a trademark of FINN Corporation.